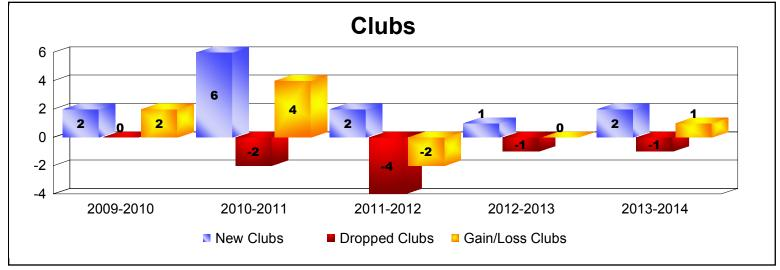
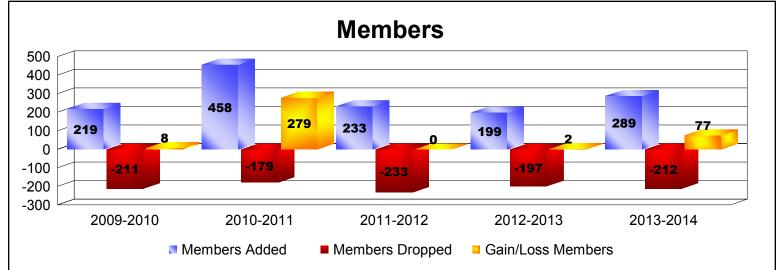
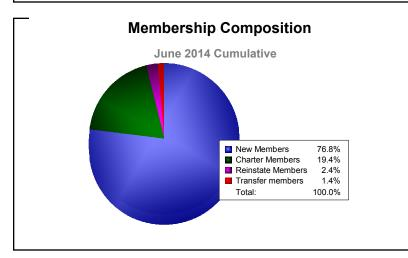
District O 2

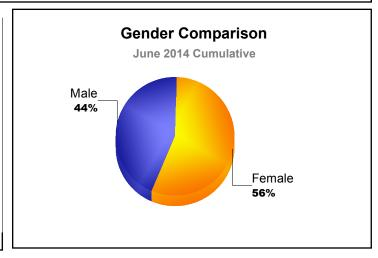
As of June 2014 Cumulative

Year	New Clubs	Dropped Clubs	Gain/ Loss Clubs	New Members	Charter Members	Reinstate Members	Transfer Members	Total Member Added	Total Members Dropped	Gain/ Loss Members
2009-2010	2	0	2	142	69	7	1	219	-211	8
2010-2011	6	-2	4	293	144	16	5	458	-179	279
2011-2012	2	-4	-2	178	51	4	0	233	-233	0
2012-2013	1	-1	0	162	35	2	0	199	-197	2
2013-2014	2	-1	1	222	56	7	4	289	-212	77
Average	3	-2	1	199	71	7	2	280	-206	73









MBR0065 Page 1 of 1 9/2/2014 12:29:20PM